






INCINER8 18-M80 TECHNICAL DATASHEET



TECHNICAL INTRODUCTION

I8-M80 incinerator is specially designed for medical waste. This model is a controlled air incinerator, providing optimal combustion conditions for different waste types. The front-loading design provides excellent liquid retention. The i8-M80 is a medium-capacity specialist "M" incinerator that is optimized for medical waste disposal benefiting from a front-loading door, cylindrical combustion chambers, integrated I.D. fan and clinical exterior design making it the ideal option for hospitals and medical waste collection centres. This model is the only option in our range that is self-contained with a rear access door accommodating a built-in fuel tank and mounted control panel.



LOAD CAPACITY

Inciner8 uses four main size guides within our comprehensive range to differentiate our models, from S to XL. This allows us to provide you with a machine that perfectly fits your needs and your waste stream.



CORETEX INSULATION

Coretex insulation - Triple insulation Coretex technology uses a combination of high-density insulation board, custom refractory concrete and thick steel to deliver the ultimate incineration insulation.



MISTRAL TECHNOLOGY

Our Mistral technology provides variable airflow for when you need to adjust combustion for harder to incinerate waste. Additional airflow gives the combustion chamber more oxygen when it needs it for an unbeatable efficiency and increased incinerating potential.

FRONT LOAD	

FRONT LOAD

Front-loading increases accessibility and ease of use for manual handling and is ideal for the medical and pet cremation sectors. It allows ash to be easily and carefully removed and makes the overall accessibility into the primary chamber easier for the operator.



CONTAINER CONFIGURE

Certain Incinerators have the capability to be configured into mobile containerised incineration units. This gives them the benefit of being easy to lock up and secure when at a remote site, as well as being easier to move with added benefits of minimal setup and dismantling time.

Our medical incinerators are designed to burn Type I - IV pathological waste, infectious, contaminated "red bag," surgical dressings, plastic test devices and other wastes. If you are paying a high fee to haul these waste materials to a disposal site, now is the time to consider the onsite Incineration alternative. On-site incineration is a thorough, fast, and cost effective way to dispose of waste. Our various models are engineered to meet strict air emission regulations without offensive smoke or odour.



i8-M80 FEATURES

- Steel cladding for maximum heat retention
- Self-contained fuel tank
- Cool touch and hygiene control
- Rapid, complete and efficient medical waste disposal
- Safe use handle
- High quality refractory lining and insulation
- Integrated CE2 control panel
- Dual Temperature monitoring
- Fast pre-heat and continual high temperature performance

* Our primary and secondary combustion chambers are constructed from superior grade steel and state-of-the-art monolithic concrete refractory with a unique concave design to prevent cold spots and maximize heat retention during the start-up and combustion processes. When the secondary burner is activated a flame curtain is created which ensures the thermal decomposition of smoke and harmful emissions to produce a clean, odourless vapour exiting the chimney stack.





TECHNICAL BREAKDOWN

INCINERS

HT THERMOCOUPLES

Independent control of primary and secondary temperatures via the control panel.

SECONDARY CHAMBER

Retains and re-burns the exhaust gases for minimum of 2 seconds at 850°C.

CHIMNEY STACK

Stainless steel stack for longevity. Fitted with a Velocity Cowl as standard.

PRIMARY CHAMBER

Chamber designed for maximum air flow and circulation which in turn improves efficiency and total burn time.

SAFE USE HANDLES

Easy to open and close loading door. Designed to increase operator safety.

COOL TOUCH CLADDING

Steel cladding to reduce risk of infection and increase longevity of system.

LOW NOX BURNERS

These are some of the cleanest, most efficient burners available today. These can be supplied as gas or oil fired.

HOW INCINERATION WORKS

Incineration is a waste treatment process which utilizes the combustion of organic substances contained within materials to convert waste into ash, heat and flue gas. The ash residue is mostly formed by inorganic constituents of the waste which may take the form of solid lumps or powder.

Heat produced by the incineration process can be fed into a heat exchanger to produce hot water or air which can be used for cleaning or heating purposes. The remaining flue gases are passed through pollution control devices in the form of a secondary combustion chamber or additional filtration (if required) and then expelled to atmosphere.

APPLICATIONS

Our versatile range of medical incinerators are designed for a wide range of waste types. This particular model benefits from a front loading design and very simple operation process. Ideal as a stand-alone machine where limited staff are available to operate.

- Type I -IV pthological waste
- Infectious and contaminated 'red bag'
- Surgical dressings
- Plastic testing devices & equipment
- Vials & syringes
- Yellow bags
- Bandages and gauzes
- Covid PPE waste
- Out of date pharmaceutical waste









TECHNICAL SPECIFICATION

OPERATIONAL SPEC PHYSICAL SPEC 0.57m³ Assembled L/W/H (mm) 2080 x 1100 x 3840 Combustion Chamber Volume (m³) Up to 70Kg Assembled Weight (Kg) Burn Rate (Kg p/h) 2500kg Fuel Consumption (Ltrs p/hour) 15-20ltrs 0.57Ø Door Size (mm) 2 Thermocouples (Qty) Time To Temp 45-60 mins Gas retention Time (Seconds) Steel Thickness (mm) 2 secs 3mm No. Of Burners Loading Method FRONT Load 2 Coretex Fuel Options **Refractory Composition** Light Oil or Gas/LPG **Electricity Supply Operating Footprint** 110v or 230v 20.83m² Control Panel (IP Rating) IP54 **Cool Touch Cladding** Yes Heat Recovery Viewing Portal No No Tertiary Air Fan Yes Auto Ash Removal No Auto Loader Compatible No *The above figures are guidelines ONLY. Remote Monitoring No Ash Residue 3-5%

Ecoflam burners are renowned worldwide for providing high efficiency and reliable operation with significant energy savings and feature extreme ease of installation, maintenance and flexible boiler-burner matching. This model is fitted with low NOx burners as standard to ensure a complete and clean burn cycle, this reduces installation time and maintenance.

850 - 1200°C

ECOFLAM BURNER SPECIFICATIONS

Recommended Operational Temperature

PARAMETER (1/2 HR AV)	LIMITS	MEASURED*	Ecoflam
tal Dust	30mg/m ³	12mg/m ³	 MAX 1-12 have electrical frequency 50-60 Hz High efficiency fan ventilation system (HPV) Low NOx version class 3 with yellow flame Designed in compliance with current regulations
phur Dioxide	200mg/m ³	2.4mg/m ³	
rogen Dioxide	400mg/m ³	60mg/m ³	- ISO 9001 and VISION 2000 certification - All burners are fire tested
rbon Monoxide	100mg/m ³	78.3mg/m ³	- Air burners are me tested <i>NB: picture for illustration purposes only</i>

*The above figures are guidelines ONLY.


AVERAGE EMISSIONS / EU STANDARDS


All of our secondary combustion chambers are designed to operate at 850 - 1200°C to re-burn waste gases which prevents smoke, odours and harmful emissions. Dioxins and similar gaseous components are destroyed by a combination of homogeneous high temperatures, excess oxygen levels and sufficient gas residence time in the secondary chamber which our incinerators achieve.

Emissions are largely a product of the waste materials therefore care should be taken when selecting the most appropriate method of pollution control to ensure compliance with your local emissions standards, please discuss this with our sales team if you aren't sure.

IBSGROUPE LTD – N°13674259. Siège: 27, Old Gloucester Street, LONDON, WC1N 3AX, (UK)- Phone. +44 20 3398 1339 Dépôt: 15 rue de la Garenne 27950 Saint-Marcel (France) – Tél. +33 9 82 12 62 71 – <u>dircom@ibsgroupe.com</u>







##